

HKHAMS AGM 2015

League Format: 1.5 or 2 rounds

		No. of league matches		
Division	No. of teams	1.5 rounds	2 rounds	
Premier	12	96	132	
D-1	12	96	132	
D-2	12	96	132	
D-3	12	96	132	
D-4	12	96	132	
D-5	12	96	132	
D-6	9	72	72	
Total	81	648	864	

Myth of cost savings: umpire fees only!

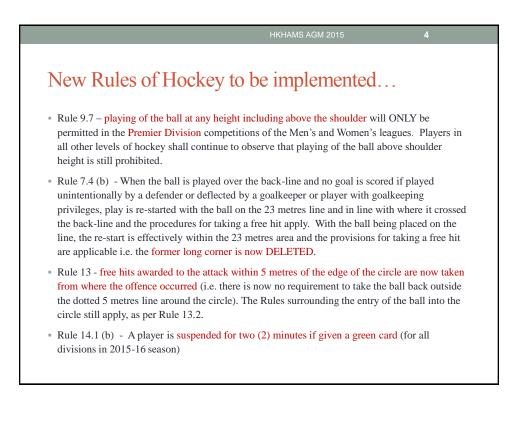
= (132-96)*(300-70)*2 + (132-96)*(200-70)*2 + (132-96)*100

= \$29,520

→ average \$364 per team

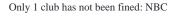
- Used 17 Sundays (12 full days, 5 partial days) plus 24 evening matches from mid Sep to mid-Mar to complete 1.5 rounds of league matches
- Another 5 Sundays for Cup matches from early Apr to early May
- We can arrange max 30 matches per hockey Sunday
- We need another 7 hockey Sundays if we play 2 full rounds for all divisions
- ➔ League matches will be completed by the mid May. Cup matches to be completed by mid to late June.
- → Clashing with school exams and hot/unstable weather

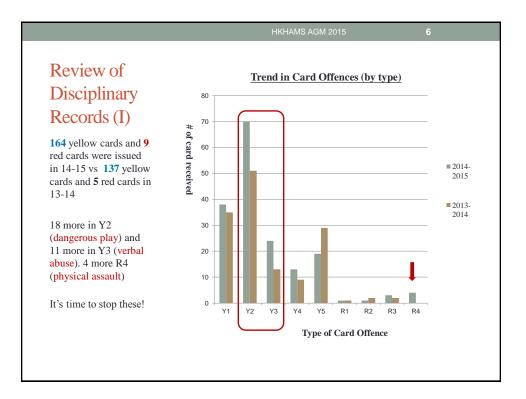
			HKHAMS AGM 2015	3
Feedback	Prefer 1.5 round	Prefer 2 round	Other opinion	
from clubs on		✓ ✓		
league format		* * *		
9 clubs supported 1.5 rounds11 went for 2 rounds6 did not respond	¥	*	Alternative 1 2 rounds of round robin. Then certain league games double up as "group" games for th Cup Champions League style format. Once for groups of six are drawn (we divisions of 12 teams), at the end of the season. This format a location is the number of cop games at the end of the season. This format a location pair dash is team interested in the second half of the season. Champions League group game. Alternative 2 2 rounds of round robin for all except Premier and 1st Division. For Premier pay and them. Bottom 8 teams in 1st Division plot 2011. If the	n, the group winners play semis and a final offen a league game counts as an important
		4		
	~			
	~		would like to suggest to lower the registration fees due to the lower amount of games for both formats as the amount of games for 1.5 format is lower	played. It cannot be same registration fees
	1			
		1		
		~	premier league may retain 1.5 round as the standard of few top teams are too much hig	
		~	2 round robin remain the same for higher divisions (say 1st and premier) and maintain but for lower division cup games compensate a bit more games by putting 24 team (2 make round robin, and then to the best 16 / best 8s	
		~	if the committee decision will be on the number one option more, please kindly conside decreased and the registration fee should be reduced accordingly.	r since the number games have been
	1			



3

That have been fined in 2	2014-15 season	n?	
Men's League 14/15 – Fines by Type	Fines Catagories	# of offence	% of total
Men's League 14/15 Thies by Type	Failure to provide umpire	27	16%
	Improper Uniform	88	52%
l club l No player Incorrect umpire List information	Late Match Card	30	18%
4% 1% on match	Walkover	11	7%
Valkoff	Walkoff	2	1%
	1 club 1 umpire	6	4%
Ikover Failure to	No player List	2	1%
provide umpire 16%	Incorrect information on match result card	0	0%
Late Match	Total	168	99%
Card 18% Improper Uniform 52%	Total fines: \$45,400 Highest fines (by club Highest fines (by tear	, · ·	





Walkover 7%

